Beirut, Lebanon

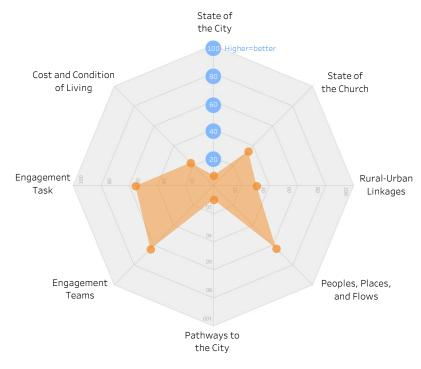
North African and Middle-Eastern Affinity



Affinity Average




▼ Global ranking 33 of 163

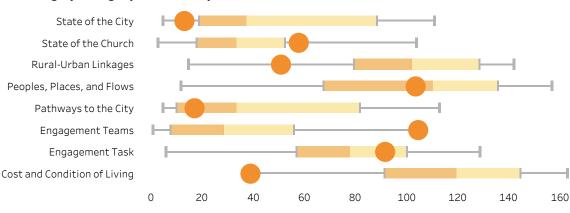


▲ City performance by indicator

In the spider web diagram above, the polygon represents the city. Each axis indicates a shalom category. Performance level ranks from 0 to 100 with 100 being the best. In general, the rounder the shape, the more active is the presence of shalom in the city.



Ranking by category and affinity



In the box and whisker plot to the left, the dot on each shalom category represents the city in its position to the minimum (left whisker), median, and maximum (right whisker) of the affinity distribution. The further the dot moves to the right, the better the city performs.